
# Sensory Story: The Autumn Forest



**Inspiring Communication** 

Joe White



Feel the cold and misty air, damp upon your face. We creep towards the forest, a calm and mystical place.

# **Suggested Sensory Resources**

White material (with sparkles)

Mist water spray

Handheld fan

Forest Ambience Sound Effect



Take a minute to sit and watch the dusty sunbeams. Breaking upon leaves of yellow, brown and green.

# **Suggested Sensory Resources**

Torch, talcum powder

Forest smell

Brown/Green material

Video



Autumn is here, leaves begin their fall softly to the ground. Brown and crunchy, yellow and crisp all together in a mound

# **Suggested Sensory Resources**

Leaves Sensory Umbrella

**Dried leaves** 

Brown material (lay over)

Sensory Jar (leaf and twig)



Each tree is wrapped up safe in its armoured skin. The scaly, rough bark protects the wood within.

Some Bark

Rough and smooth material for contrast

Crayons for bark rubbing




Lying cold and heavy on the soft, earthy forest floor. A log, old, forgotten, hard outside, rotting from the core.

# **Suggested Sensory Resources**

Soil in smell pot

Hard and soft material in bowl

Foam mat to lie on



We walk further between the soaring forest trees, Snap, goes a twig as leaves rustle in the breeze.

# **Suggested Sensory Resources**

Twigs

Leaves on a branch to shake

Fan

Forest walk sound effect



With feathers soft and song so sweet. The Robin flies, hops and tweets

Feathers

Bird Song sound button

Material with feathers on (as wings)




The squirrel builds his home high in the trees, Finding nuts and seeds before winters freeze,

Bowl of acorns

Squirrel Puppet

Fur material



The Forest can provide tasty food for us too. Like this basket of berries this forest grew.

Raspberries

Blackberries

Basket

Fruit fragranced sponges



Now our sensory adventure has come to an end. A trip to the forest in Autumn, I do recommend.

# The End

#### **About Sensory Stories**

Sensory Stories are a combination of spoken words and sensory stimuli. Combining these elements creates a fun and engaging way of telling a narrative that meets the needs of all learners. Sensory stories bring the words to life through a multi-sensory approach ensuring the learners are active participants. It also promotes turn taking, anticipation and learning to wait. Whilst in this story we use a less pleasant "whiff" none of the sensory stimuli should be aversive to the young person. If they display a negative reaction replace that element of the story. The ultimate aim is to inspire the young person to see the value in communicating.

I recommend stories be told to a group to promote positive interactions and sharing space and air with others. It is also a good idea to repeat the story to gain familiarity and a sense of anticipation.

#### Sensory elements recommended for use in this story.

Sensory Resources				
White material (with sparkles)	Torch, talcum powder	Leaves Sensory Umbrella	Some Bark	Twigs
Mist water spray	Forest smell	Dried leaves	Rough and smooth material for contrast	Leaves on a branch to shake
Handheld fan	Brown/Green material	Brown material (lay over)	Crayons for bark rubbing	Fan
Forest Ambience Sound Effect	Video	Sensory Jar (leaf and twig)	Basket	Forest walk sound effect
Feathers	Bowl of acorns	Raspberries	Fur Material	Feathered Material
Bird Song sound button	Squirrel Puppet	Blackberries	MSR - Orange lights	MSR - Video

MSR - Multi Sensory room

